

# OUR LADY OF THE NATIVITY ONLINE UNIFORM SHOP

**UNIFORMS** 

**FOOTWEAR** 

**TECHNOLOGY** 

**MUSIC** 

**SPORT** 

**STATIONERY** 

The School Locker is proud to be working in partnership with Our Lady of the Nativity Primary, Lawson.

Our Lady of the Nativity uniforms are available for purchase from The School Locker website. Your order will be home delivered for your convenience. The online shop also stocks a great range of other items for school including stationery, technology, school footwear, musical instruments and sports equipment.

Online payment options include Visa, Mastercard, PayPal and LatitudePay.

Shop online anytime. Scan the QR code to view your school's uniform range or go to *theschoollocker.com.au/schools/our-lady-of-the-nativity-primary-school-lawson*.

Please email wetherillpark@theschoollocker.com.au if you require assistance.



### STUDENT ADVANTAGE MEMBERSHIP

We invite you to set up your free Student Advantage Membership to access Student Advantage pricing online and ensure your school earns revenue from all purchases you make from The School Locker. Set up your membership online before you shop by visiting *theschoollocker.com.au/customer/account*.

## SHOP ONLINE ANYTIME AT THESCHOOLLOCKER.COM.AU



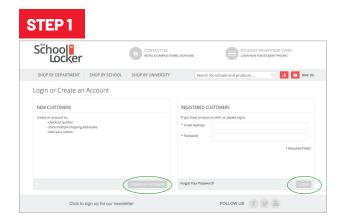
unlock their potential.



# SET UP YOUR STUDENT ADVANTAGE MEMBERSHIP

Scan the QR code with your smartphone camera to learn more about the program or get started by visiting **theschoollocker.com.au/customer/account/** 



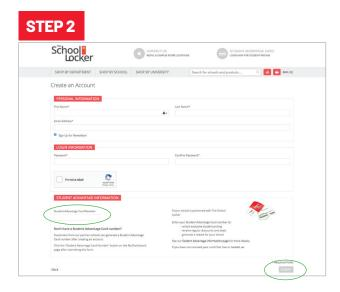


### Are you a new customer?

Click CREATE AN ACCOUNT and go to Step 2.

Do you have an account but need to set up your Student Advantage Membership?

**Login** to your account using the *Registered Customers* form Refer to **Step 3** instructions.



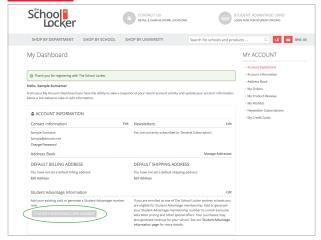
Complete the Create an Account form.

*If you DO have a Student Advantage number* provided by your school (via email or on a Student Advantage Card) enter it in the *Student Advantage Card Number* field and click SUBMIT.

That's it, you're finished. This will immediately assign your Student Advantage Number to your account so you see Student Advantage Pricing when you login.

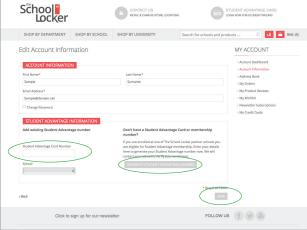
If you **DON'T** have a **Student Advantage Number**, skip the Student Advantage Information section and click **SUBMIT**.





You will be re-directed to the *My Dashboard* page. Click on the **STUDENT ADVANTAGE CARD NUMBER** button. You will be re-directed to the *Edit Account Information* page.





*If you DO have a Student Advantage Number* enter it in the *Student Advantage Card Number* field and press **SAVE**.

*If you DON'T have a Student Advantage Number* click on GENERATE STUDENT ADVANTAGE NUMBER button.

A pop-up window will appear. Complete your details including Parent/Guardian Name, Email Address, Student Name, School and Year Level. Click **SUBMIT**.

This will immediately assign your Student Advantage Number to your account. Click **SAVE** and you will see Student Advantage Pricing each time you login.

